

Distr.: General 9 August 2011 Original: English

Sixty-sixth session

Item 20 (a) of the provisional agenda*

Implementation of Agenda 21, the Programme for the Further Implementation of Agenda 21 and the outcomes of the World Summit on Sustainable Development

Report of the Secretary-General

Summary

The present report, prepared pursuant to General Assembly resolution 65/152 provides an update on the implementation of Agenda 21 and the Johannesburg Plan of Implementation, together with actions taken by Governments, organizations of the United Nations system and Major groups in advancing the implementation of sustainable development goals and targets, including through partnerships for sustainable development. The report also includes the progress of the preparations for the United Nations Conference on Sustainable Development (UNCSD).

.

^{*} A/66/100

Contents

		Paragraphs
I.	Introduction	1 - 3
II.	Overview	4 - 12
III.	Priority sectors and cross-cutting issues	13 - 65
IV.	Institutions and governance	66 - 85
V.	Actions in international cooperation and means of implementation	86 - 101
VI.	Progress of the preparations for the United Nations Conference on Sustainable Development	102 - 114
VII.	Conclusions and recommendations	115

I. Introduction

- 1. This report provides information on the progress made in implementing resolution 65/152 of the General Assembly. The resolution called for the effective implementation of the commitments, programmes and time-bound targets adopted at the World Summit on Sustainable Development and the fulfilment of provisions relating to means of implementation, as contained in the Johannesburg Plan of Implementation. The resolution reiterated that the Commission on Sustainable Development is the high-level body responsible for sustainable development within the United Nations system and a forum for the consideration of issues related to the integration of the three dimensions of sustainable development.
- 2. The report comes in the middle of the preparatory process for the United Nations Conference on Sustainable Development (UNCSD), and at a time when the Commission on Sustainable Development failed to reach a conclusion largely because of the lack of consensus on repeating past agreements pertaining to the means of implementation.
- 3. This report should be read in conjunction with other reports submitted under the agenda item on sustainable development.

II. Overview

- Last year's report¹ emphasized the broad and multi-dimensional nature of sustainable development, integrating and balancing the three dimensions economic, social, and environmental —as well as serving as a bridge between developed and developing countries, among governments, business and civil society, and between present and future generations.
- 5. This year's report elaborates further on how to promote closer convergence among the three pillars of sustainable development.
- The Rio Principles² provide a systematic framework for international cooperation 6. on sustainable development, including commitments to human welfare, national sovereignty, right to development, environmental protection, poverty eradication, protection of the vulnerable, and common but differentiated responsibilities, and sustainable consumption and production. These principles provide the foundation for subsequent agreements, including those to be reached at UNCSD.

¹ A/65/298

² Rio Declaration on Environment and Development http://www.unep.org/Documents.Multilingual/Default.asp?documentid=78&articleid=1163

- 7. The challenges to sustainable development come from three sources. First, despite the progress made towards the Millennium Development Goals, especially the goal of poverty eradication is still elusive. Second, the adverse impacts on nature and natural resources have reached alarming levels. Third, international commitment to affirming and implementing past decisions will be needed. Poverty eradication is associated with rapid economic growth and industrialization, which, in the absence of access to new technologies and financial resources, will require natural resources and sinks, and this can place stresses on an environment already heavily stressed by the prior development and current consumption patterns of high-income countries. Thus, a shift toward sustainable consumption and production patterns, led by the high-income countries, must go hand in hand with sustainable development of low-income countries.
- 8. Nonetheless, analyses suggest that the momentum toward an unsustainable future can be reversed. This change of direction will need a combination of factors, including access to technology and finance by poor countries, development and deployment of advanced technologies, enhanced access to energy services, shifts in lifestyles and values, and consistent political commitment. It takes many decades to realign human activity with a healthy environment, to make poverty obsolete, and to ameliorate the deep fissures that divide people. This realignment requires thus a long term political commitment.
- 9. Climate change is already a reality. It has begun to place stress on ecological systems, water resources, and food security, and has contributed to an increased frequency of natural disasters. Such stresses may persist, and may lead to the loss of lives as well as property. A planetary transition toward a humane, just and ecological future, ³ will require sustainable economic growth through greening of the economy, increased investment in green infrastructure, strengthening of the social pillar and creation of greener jobs, and unprecedented levels of international cooperation.
- 10. A key element of this agenda is the enhanced access to sustainable, modern, affordable energy services by poor countries. Energy is critical not only for economic growth and industrial development, but also for every single one of the Millennium Development Goals, and for reducing the pressure on natural resources.
- 11. The core idea is not only to integrate and combine environment and development in a synergistic manner, but effectively to mainstream sustainability considerations into economic and developmental decision-making, and indeed to ensure that all development actions are approached through the prism of sustainability. In return,

-

³ *Great Transition*, A report of the Global Scenario Group, Paul Raskin, Tariq Banuri, Gilbert Togallopin, Pablo Gutman, Al Hammond, Robert Kates, Rob Swart, SEI, 2002

- investing in the environment i.e. in protecting, restoring and replenishing the assets provided by nature -could act as an important driver for future economic prosperity.
- 12. Member States, UN system entities and other stakeholders have identified a number of priority sectors which UNCSD should address and on which the Conference should ideally yield decisions and initiatives. Several of these are discussed in the next section.

III. Priority sectors and cross-cutting issues

Energy⁴

- 13. The year 2012 has been proclaimed the International Year of Sustainable Energy for All⁵, emphasizing the importance of energy access for all to sustainable development and poverty eradication as well as of protection of the environment through the sustainable use of traditional energy resources, cleaner technologies and newer energy sources⁶.
- 14. Current energy systems are inadequate to meet the needs of the world's poor and are jeopardizing the achievement of the Millennium Development Goals (MDGs). Worldwide, the "energy-poor" suffer the health consequences of inefficient combustion of solid fuels in inadequately ventilated buildings, as well as the economic consequences of insufficient power for productive income-generating activities and for other basic services such as health and education. Women and girls in the developing world are disproportionately affected in this regard⁷.
- 15. Despite two decades of climate change policies; thousands of programmes, initiatives, regulations, market-based instruments and international agreements; and the disbursement of hundreds of billions of dollars in subsidies, funds, research and development (R&D) efforts and development aid, the declared goal of establishing a renewable low-carbon energy system on a global scale remains elusive.
- 16. It is estimated that government support worldwide for both electricity from renewables and for biofuels will be \$205 billion or 0.17 of global GDP by 2035. Between 2010 and 2035, 35 per cent will go to the renewables based electricity, while global biofuel use will increase from 1mb/d today to 4.4 mb/d in 2035 with

⁴ Please see Secretary-General's report on Promotion of new and renewable sources of energy, A/66/...

⁵ Resolution A/65/151

⁶ UN Foundation has launched a website for the International Year at http://www.sustainableenergyforall.org/ ⁷ Summary report and recommendations, The Secretary-General's Advisory Group on Energy and Climate

Change, 28 April 2010, New York

United States, EU and Brazil expected to remain the largest producers and consumers of biofuels.⁸

- 17. The growth rates for the diffusion of renewable energy technologies since 2000 have been impressive but are still insufficient. In 2005, fossil fuels accounted for 85 per cent of the global primary energy mix, while low-carbon nuclear power accounted for 6 per cent, hydroelectricity for 3 per cent and biomass for 4 per cent. Modern renewables jointly accounted for less than 1 per cent⁹. Similarly, the renascence of nuclear power has barely made up for losses of older capacities that are increasingly being phased out ¹⁰. The current trajectory is nowhere near attaining a realistic path towards complete decarbonization of the global energy system by 2050.
- 18. Simplistic solutions dominate present national and global debates on how to meet the energy technology innovation imperative. Technology optimists suggest "big push" policies to scale up available technologies. Others focus on market incentives and hope that the necessary technological transformation will come about by "getting prices right" through internalizing environmental externalities.
- 19. The UNCSD has the opportunity to bring all this together in a common effort to transform the global energy system over the coming decades, by: a) expanding access to clean energy, b) enhancing industrial energy efficiency, and c) promoting green industry as an integral component of the transition to a green economy in the context of sustainable development and poverty eradication. UNCSD can be an opportunity to ask the global community to set very concrete targets conducive to this energy transformation.
- 20. Timescales for this transition to sustainable energy need to be realistic and feasible. By 2030, there is an opportunity for the world to be well on its way to a fundamental transformation of its energy system, allowing developing countries to leapfrog current systems and shift to cleaner, sustainable, affordable and reliable energy services. The international community can also be asked to provide by 2030 universal access to modern energy services, thus widening access for the 2-3 billion people excluded from modern energy services to a basic minimum threshold of modern energy services for both consumption and productive uses. UNCSD can also promote the use of renewable energy to be 30 per cent of all global energy use by 2030. This will play a central role in securing more reliable and sustainable energy path. The UNCSD can also spearhead the reduction of global energy

⁸ World Energy Outlook 2010, IEA

⁹ World Economic and Social Survey 2011, DESA, UN, New York 2011,

http://www.un.org/en/development/desa/policy/wess/wess_current/2011wess.pdf ¹⁰ Ibid.

¹¹ Energy for a Sustainable Future, The Secretary-General's Advisory Group on Energy and Climate Change (AGECC) - Summary Report Andrecommendations, 28 April 2010, New York, http://www.scribd.com/doc/30642804/AGECC-Summary-Report

- intensity¹² by 40 per cent by 2030. By 2050, it is feasible to transform the global energy system into an almost carbon-free one (see Figure 1).¹³
- 21. Attaining these goals will require unprecedented and worldwide coordinated measures, including major shifts in regulatory regimes in almost every economy, vast incremental infrastructure investments (likely to be more than \$1 trillion annually), ¹⁴ an accelerated development and deployment of multiple new energy technologies, and a fundamental behavioural shift in energy consumption. Major shifts in human and institutional capacity and governance will also be required.
- 22. Globally, the replacement cost of the existing fossil fuel and nuclear power infrastructure is at least \$15 trillion-\$20 trillion. Clearly, it is unlikely that the world will decide overnight to write off \$15 trillion-\$20 trillion in infrastructure and replace it with a renewable energy system having an even higher price tag. At the same time, it should be noted that the long-term incentive to change the existing energy system should be powerful, too, particularly in view of the fact that oil importers spent about \$2 trillion to buy crude oil in 2007¹⁵.

¹² Energy intensity is measured by the quantity of energy per unit of economic activity or output (GDP).

¹³ World Economic and Social Survey 2011, DESA, UN, New York 2011,

 $http://www.un.org/en/development/desa/policy/wess/wess_current/2011wess.pdf.\\$

¹⁴ Ibid.

¹⁵ Ibid.

Figure 1

Renewable Energy Plans for the World

Renewable energy plans for the world

memoria energy promote				
	MacKay (2008)			Riahi and others (forthcoming)
Renewable source	Technical potential (EJ)	Technical potential per capita (GJ)	Comments and assumptions	Techno-economic potential for Globa Energy Assessment scenarios by 2050
Wind	189	27.4	Onshore and offshore. Estimate of Greenpeace and the European Wind Energy Association	170
Hydro	28.8	4.11	Estimate by the International Hydropower Association and the International Energy Agency	28
Tide	1.2-2.6	0.18-0.37		_
Wave	3.9	0.57	10 per cent of raw wave power converted at 50 per cent efficiency	-
Geothermal	63.1	9.14	Extrapolation of United States geothermal potential for the world	17
Biofuels	284	41	All of the world's arable or cropland (27 million km²) used for biofuels! Power density of 0.5 W/m², and losses of 33 per cent in processing and farming	117+28
Total non-solar	571	83	Sum of the above	360
Solar photovoltaics (PV)	-	-		1 650
Concentrating solar power (CSP)	-	-		990
Total solar: solar heaters, PV and CSP	370 EJ	>54	One billion people in Europe and North Africa could be sustained by country-size solar power facilities in deserts near the Mediterranean; and half a billion in North America could be sustained by Arizona-size facilities in the deserts of the United States and Mexico	2 640

Note: Data converted and adjusted for the world population of 6.9 billion in 2010. Source, WESS 2011, DESA, UN, New York 2011

- 23. Both the international community and governments need to make renewables cost-competitive with other energy sources and technologies, and to stimulate technological advances.
- 24. All countries have a role to play: the high-income countries can contribute by making this goal a development assistance priority and catalyzing financing; the middle-income countries can contribute by sharing relevant expertise, experience and replicable good practices; and the low-income countries can help create the right local institutional, regulatory and policy environment for investments to be made, including by the private sector. Policy-makers and business leaders must place much greater emphasis on transforming the performance of national and regional energy systems over the coming decades. UNCSD would also be a good opportunity to find strategies and solutions including the role of the public sector and international cooperation.

- 25. Developing countries in particular need to expand access to reliable and modern energy services if they are to reduce poverty and improve the health of their citizens, while at the same time increasing productivity, enhancing competitiveness and promoting economic growth.
- 26. Developed and developing countries alike need to build and strengthen their capacity to implement effective policies, market based mechanisms, business models, investment tools and regulations with regard to energy use. Achieving this goal will require the international community to harmonize technical standards for key energy-consuming products and equipment, to accelerate the transfer of knowhow and good practices, and to catalyze increased private capital flows into investments in energy efficiency. The successful adoption of these measures would reduce global energy intensity by about 2.5 per cent per year – approximately double the historic rate¹⁶.
- 27. In this context, energy is a strong amplifier of sustainable development and a necessary element of a transition to a green economy. This requires a long-term approach towards energy security. Better-focused and greater efforts to move to cleaner and renewable energy will be needed to ensure climate stabilization while allowing developing countries to satisfy their rapidly increasing demand for commercial energy which is linked to their development aspirations. Global and national energy policy is also development policy and thus must demonstrate special consideration of the poor. Optimal policy packages depend strongly on a country's institutions, development stage, resource endowments and socio-political preferences, and will change over time.
- 28. Establishing an international initiative to develop roadmaps for innovative technologies and cooperate upon existing and new partnerships, including carbon capture and storage (CCS) and advanced energy technologies can be one way to develop, deploy and foster clean energy technologies, encouraging a wide range of policy instruments such as transparent regulatory frameworks, economic and fiscal incentives, and public/private partnerships to foster private sector investments in new technologies.
- 29. The transformation of energy systems could be uneven and, if poorly handled, has the potential to lead to a widening "energy gap" between advanced and least developed nations, and even to periodic energy security crises. But handled well – through a balanced framework of cooperation and competition – energy system transformation has the potential to be a source of sustainable wealth creation for the world's growing population while reducing the strain on its resources and climate.

¹⁶ Summary report and recommendations, The Secretary-General's Advisory Group on Energy and Climate

Change, 28 April 2010, New York

Water

- 30. Water is essential for achieving sustainable development and the MDGs. Properly managing water resources is an essential component of growth, social and economic development, poverty reduction and equity, and sustainable environmental services.
- 31. As there are many competing demands on water, investment in water infrastructure and better management of water are key to meet all needs, particularly in rural areas and to enhance agricultural productivity. As development proceeds, with the shift to commercial and industrial activities in urban areas, water has to be managed for energy and food production, transportation, flood control, and drinking water and sanitation, as well as for industrial and commercial activities.
- 32. These needs are not always recognized. Usually water is mostly talked about in context of safe drinking water and sanitation. These are important issues as 2.6 billion people do not use improved sanitation, while 884 million people do not use improved sources for drinking water¹⁷, but it also needs to be recognized that there is an urgent need to address the inherent interrelationship between water and other important development-related sectors, like energy, food, and the environment.
- 33. Decision-making on water requires seeking synergies and selecting appropriate trade-offs. It also requires distinguishing between short-term 'fire-fighting' responding to the urgent issues of the day and long term strategic development. Developing multipurpose water schemes and reusing water wherever feasible can lessen the need for trade-offs by enabling the same volumes of scarce water to deliver multiple outcomes.
- 34. A new dialogue between developed countries and developing countries on water management and its role in sustainable development in urgently needed. Countries should work together to identify socioeconomic priorities and to invest in and use water to power the engines of growth, so that instead of competing demands on water, they will become complimentary.
- 35. The challenges are great, but the unsustainable management and inequitable access to water resources cannot continue because the risks of inaction are even greater and can jeopardize achievements in other sectors of sustainable development. Leaders inside and outside the water domain have critical, complementary roles. Leaders in the water domain can inform the processes outside this domain and manage water resources to achieve agreed socioeconomic and environmental objectives. But leaders in government, the private sector and civil society determine the direction that actions will take. The international community can

¹⁷ Progress on Sanitation and Drinking-Water, 2010 Update, WHO 2010, http://www.wssinfo.org/fileadmin/user_upload/resources/1278061137-JMP_report_2010_en.pdf

provide a platform where this integrated approach to water is recognized and commitments are undertaken in its support. UNCSD can be such a platform.

Food security and sustainable agriculture 18

- 36. From 2007 to 2009, a food price hikes followed by the financial crisis and global economic recession pushed the number of hungry and undernourished people in the world to unprecedented levels, reaching a peak in 2009 of more than 1 billion. In the first half of 2010, world agricultural commodity markets appeared to enter calmer times, and FAO estimated that the number of undernourished would decline to about 925 million with falling food prices.
- 37. But food prices began to rise again from the later half of 2010. The Food and Agriculture Organization (FAO) Food Price Index hit its all time high of 238 points in February, 2011. It averaged 234 points in June—39 percent higher than in June 2010. The FAO Cereal Price Index averaged 259 points in June -- 71 per cent higher than in June 2010. 19 According to the World Bank, without action to increase the supply of food, 10 million more people could fall below the \$1.25 a day extreme poverty line in addition to the 44 million pushed into poverty by soaring food prices during 2010.²⁰ The 22 countries regarded as facing a "protracted food security crisis" are home to over 165 million undernourished people (about 20 per cent of the world's total).²¹
- 38. This shows the importance of investment in agriculture, especially sustainable agriculture, as current agricultural technology, practices and land-use patterns cannot achieve an increase in food production between 70 and 100 per cent by 2050 to feed a growing population without further contributing to greenhouse gas emissions, water pollution and land degradation. ²²
- 39. However, the share of total overseas development assistance (ODA) allocated to agriculture fell from a peak of 18 per cent in 1978 to 4 per cent in 2009 with ODA earmarked for agriculture having decreased significantly in the 1990s²³ (see Figure 2).

¹⁸ Please Secretary-General's Report on Agriculture Development and Food Security: progress on the implementation of the outcome of the World Summit on Food Security, A/66/...

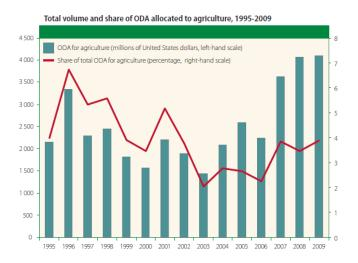
¹⁹ http://www.fao.org/worldfoodsituation/wfs-home/foodpricesindex/en/

http://web.worldbank.org/WBSITE/EXTERNAL/NEWS/0,,contentMDK:22833439~pagePK:64257043~piPK :437376~theSitePK:4607,00.html ²¹ Ibid.

²² World Economic and Social Survey 2011, DESA, 2011, http://www.un.org/en/development/desa/policy/wess/wess current/2011wess.pdf

²³ Ibid

Figure 2



Source: World Economic and Social Survey 2011, DESA, 2011

- 40. One major consequence of unsustainable agriculture is increased land degradation in severity and extent, in many parts of the world, with about 40 per cent of the world's land surface degraded (25 per cent has been degraded over the past quarter-century alone) and with an estimated 1.5 billion people directly dependent on agriculture²⁴ (see Figure 3). Land degradation has negative effects on climate, biodiversity, water ecosystems, landscape and other ecosystem services.
- 41. While agriculture contributes significantly to the problem of climate change, it is also vulnerable to its effects. Climate change impacts agriculture in many ways, with changes in temperature, precipitation and climatic variability affecting the timing and length of growing seasons and yields and thereby exacerbating land degradation and contributing to water scarcity. (See Figure 4)

²⁴ Ibid.

Figure 3

Global environmental impacts of land degradation

Environmental component or process	Bases of impact of land degradation			
Climate change	Land-use change, deforestation in particular, is a critical factor in the global carbon cycle			
	 Soil management changes can result in the sequestration of atmospheric carbon 			
	 Agriculture is a major source of methane (CH₄) and nitrous oxide (N₂O) emissions 			
	 Land surface change (for example, as regards albedo and roughness) plays an important role in regional and global climate change 			
	Human activities accelerate the occurrence of sandstorms			
	Biomass burning contributes to climate change			
Biodiversity	Deforestation leads to loss of habitat and species			
	 Land-use change and management, including fragmentation and burning, lead to loss of habitat and biodiversity 			
	 Non-point pollution from crop production damages aquatic habitats and biodiversity 			
Water resources	Agricultural activities are a major source of water pollution			
	 Land-use and cover change alters the global hydrologic cycle 			
	Atmospheric deposition of soil dust damages coral reefs			
Persistent organic	Soil contains a major pool of POPs			
pollutants (POPs)	Biomass burning produces POPs			

Source: World Economic and Social Survey 2011, DESA, 2011

Figure 4

Projections of climatic changes and corresponding impacts on agriculture

Projected change	Likelihood of future trends based on projections for the twenty-first century	Projected impacts on agriculture
Warmer and fewer cold days and nights; warmer and more frequent hot days and nights over most land areas	Virtually certain	Increased yields in colder environments; decreased yields in warmer environments
Warm spells/heatwaves: frequency increases over most land areas	Very likely	Reduced yields in warmer regions due to heat stress at key development stages; increased danger of wildfire
Heavy precipitation events: frequency increases over most areas	Very likely	Damage to crops; soil erosion, inability to cultivate land due to water-logging of soils
Area affected by drought increases	Likely	Land degradation; lower yields/ crop damage and failure; increased livestock deaths; increased risk of wildfire
Intense tropical cyclone activity increases	Likely	Damage to crops; windthrow of trees
Increased incidence of extreme high sea level	Likely	Salinization of irrigation and well water

Source: Intergovernmental Panel on Climate Change 2007a, Table 3.2.

- 42. The productivity of some lands has declined by 50 per cent owing to soil erosion and desertification. Globally, the annual loss of 75 billion tons of soil costs about \$400 billion per year, or approximately \$70 per person per year. Nutrient (nitrogen, phosphorus and potassium) depletion also has a severe global economic impact.
- 43. Deforestation can also exacerbate food insecurity, as forests provide food, inputs and services that support crop and livestock production²⁵. This is why one of the most significant developments in the combating deforestation agenda since Agenda 21 has been the emergence of the Reducing Emissions from Deforestation and forest Degradation (REDD) concept. REDD seeks to address the drivers of deforestation and develop a greater appreciation of the crucial role forests play in climate change adaption and mitigation. However, its integration into the UN Framework Convention on Climate Change (UNFCCC) has proved complex, taking a two year process of deliberations for the COP to adopt a decision on the issue.²⁶

²⁵ Ibid.

²⁶ http://unfccc.int/methods science/redd/items/4547.php

- 44. In this regard, despite the creation of a specific UN REDD initiative launched in 2008 to assist developing countries prepare and implement REDD+ strategies the funding, organisation and implementation of a fully operational international REDD mechanism continues to be negotiated under the UNFCCC. Nonetheless, REDD+ programmes have begun to have significant impacts in several countries. In addition to the committed \$1 billion contribution to a joint fund, a total of \$3.5 billion for REDD between 2010-2012 has been pledged.²⁷
- 45. There is often a strong association between the distribution of poor people reliant on agriculture and fragile environments. Poor people are likely to be farming steeper land and drier, less fertile soils and in more remote areas. Natural resource degradation may also exacerbate gender inequalities by increasing the time required for fulfilment of female responsibilities such as food production, fuelwood collection, soil and water conservation.
- 46. Agricultural production systems can further adversely affect human health. Water pollution from inorganic fertilizers and livestock waste undermines the safety of drinking water and aquatic food. Pesticides negatively affect the health of farm workers Transportation of agricultural products has also promoted the cross-border spread of pests and diseases. In addition, desertification-induced dust storms can cause respiratory disorders.
- 47. All this shows that combating hunger and malnutrition in a sustainable manner and guarding against high and volatile food prices will require a radically different approach addressing the structural constraints on food production within a wider framework of sustainable natural resource management. Synergies need to be identified among the different sectors to implement important "win-win" options through better resource management and an enabling institutional environment. Only with such as integrated approach land degradation and deforestation can be reduced and water used sustainably while, at the same time, the productivity is increased.
- 48. The world now needs a truly green revolution in agriculture—one conducive to the kind of technological innovation that aims to radically improve the productivity of small farm holdings through environmentally sustainable natural resource management embedded in broader developmental agricultural support measures.
- 49. G-20 has already proposed *Action Plan on food price volatility and agriculture* that will be submitted to their Leaders at their Summit in November 2011. Its main objectives will be to: (i) improve agricultural production and productivity both in the short and long term in order to respond to a growing demand for agricultural commodities; (ii) increase market information and transparency in order to better anchor expectations from governments and economic operators; (iii) strengthen international policy coordination in order to enhance confidence in international markets and to prevent and respond to food

²⁷ Study on assessment of progress on Agenda 21 and Rio Principles, draft report, UNDESA. 2011

market crises more efficiently; (iv) improve and develop risk management tools for governments, firms and farmers in order to build capacity to manage and mitigate the risks associated with food price volatility, in particular in the poorest countries; (v) improve the functioning of agricultural commodities' derivatives markets (this objective is being pursued through the work of Finance Ministers and Central Bank Governors)²⁸.

- 50. But the international community has much more to contribute to a global agenda for food security and sustainable development. UNCSD can be the right framework to renew commitments, such as the one regarding the financial pledges made in the aftermath of the food crisis of 2007-2008 to eradicate hunger.
- 51. Other proposals deserving serious consideration include: (i) a reform of agricultural subsidies in OECD countries like subsidies to biofuels, and support for newgeneration biofuels to reduce the diversion of agricultural land use from food production; (ii) increased international investment in agricultural R&D for food security, with private sector participation; (iii) new financing mechanisms to expand payments to small farm holders in developing countries for environmental services (PES) that help protect natural resources, preserve biodiversity and increase carbon sequestration in agriculture and forestry; (iv) elimination of non-tariff barriers to food trade - which prevent the expansion of markets - to include small-scale producers in developing countries; (v) adoption of green footprint standards; (vi) effective regulation of commodity futures markets to avert speculation with food prices; (vii) prevention of export bans on food crops and panic buying in response to weatherrelated catastrophes in order to reduce large price spikes; (viii) establishment of mechanisms to protect vulnerable populations utilizing safety nets and food assistance, such as building a global grain reserve, in order to reduce the impact of increasing food prices.²⁹

Urbanization

52. By 2030 all developing regions, including Asia and Africa, will have more people living in urban than rural areas with the expectations of 69 per cent of population living in cities by 2050³⁰. (See Figure 5)

²⁸ Ministerial Declaration, Action Plan on food price volatility and agriculture, Meeting of G-20 Agriculture Ministers, Paris 22-23 June 2011,

 $http://www.uncsd2012.org/rio20/content/documents/110623_G20_AgMinisters_Action_Plan_Agriculture_Food_Price_Volatility.pdf$

²⁹ Ibid.

State of the World's Cities 2010/2011, UN-HABITAT, 2009, http://www.unhabitat.org/pmss/listItemDetails.aspx?publicationID=2917

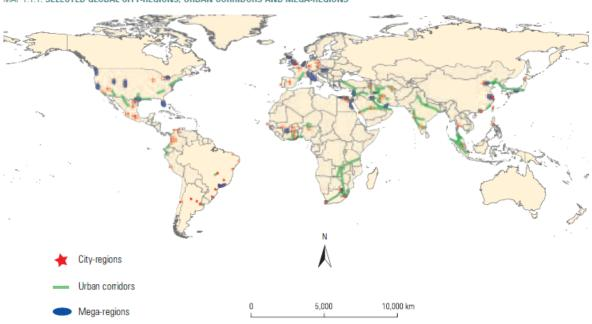


Figure 5

MAP 1.1.1: SELECTED GLOBAL CITY-REGIONS, URBAN CORRIDORS AND MEGA-REGIONS

Source: State of the World's Cities 2010/2011, UN-HABITAT, 2009

- 53. This trend has both its advantages and disadvantages. Cities offer human beings the potential to share urban spaces, participate in public and private events and exercise both duties and rights. These opportunities in turn make it possible to cultivate societal values and define modes of governance and other rules that enable human beings to produce goods, trade with others and get access to well-being. On the other hand, the urban divide can be so wide that the rich live in well-serviced neighbourhoods, gated communities and well-built formal settlements, whereas the poor are confined to inner-city or peri-urban informal settlements and slums.
- 54. This physical divide takes the form of social, cultural and economic exclusion. The urban divide is the face of injustice and a symptom of systemic dysfunction. Cities need to be vehicles for social change: places where new values, beliefs and ideas can forge a different growth paradigm that promotes rights and opportunities for all members of society. The concept of an "inclusive city", or "a city for all", encompasses the social and economic benefits of greater equality and environment protection, promoting positive outcomes for each and every individual in society.
- 55. For this to be achieved, local city authorities, but also broadly authorities at the national level, need to address key challenges of today's urbanization, by promoting integrated land-use planning, expanding access to basic services, encouraging sustainable buildings

and implementing sustainable transport. They need to anticipate expansion with sound planning policies and related actions that control the speculation associated with urban sprawl. Cities must also grant rights to the urban poor, along with affordable serviced land and security of tenure, if further peripherization is to be avoided.

- 56. This also means reduction of people living in slums. Over the past 10 years, the share of the urban population living in slums in the developing world has declined significantly: from 39 per cent in 2000 to 33 per cent in 2010. On a global scale, this is cause for optimism. However, in absolute terms, the number of slum dwellers in the developing world is actually growing and is expected to rise in the near future Informal settlements in the developing world are growing, and the number of urban residents living in slum conditions is now estimated at some 828 million, compared to 657 million in 1990 and 767 million in 2000³¹.
- 57. Policy reforms to prevent future slum growth through equitable planning and adequate economic policies are necessary. The spatial divide of slums, which are often physically isolated and disconnected from the main urban fabric in developing country cities, does not just reflect income inequalities among households; it is also a by-product of inefficient land and housing markets, ineffective financial mechanisms and poor urban planning.
- 58. It is therefore necessary that laws and regulations benefit the urban poor, especially women. Empowering the poor and lifting them out of poverty is essential for taking advantage of the urban dwelling.
- 59. UNCSD can be a good forum to pave the way to this urban inclusiveness especially by considering the following strategic steps: assessing the past and measuring progress (understanding the specific factors which contributed to the current situation and assessing future policies and practices to monitor progress and evaluate performance.); making institutions stronger and more effective; building new linkages and alliances among the various tiers of government (combining policies and resources among public and private sectors as well as civil society); demonstrating a sustained vision to promote inclusiveness (i.e. a workable plan with clearly defined funding sources and accounting mechanisms); and ensuring the redistribution of opportunities (by promoting cities as the primary locus for innovation, industrial and technological progress, entrepreneurship and creativity)³².
- 60. This strategic framework for inclusive and sustainable cities can be enhanced by considering the following policy catalysts: *improve quality of life, especially for the urban poor* by creating conditions for improved access to safe and healthy shelter,

³¹ MDG Report 2010, UN, New York, 2010,

http://www.un.org/millenniumgoals/pdf/MDG%20Report%202010%20En%20r15%20-

low % 20 res % 20 20 100 615 % 20 -. pdf

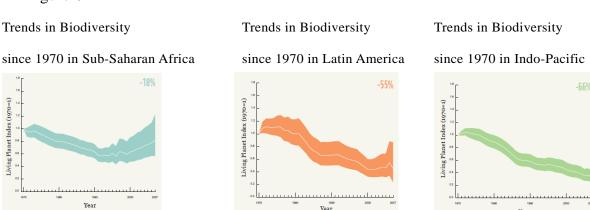
³² Ibid.

secure tenure, basic services and social amenities such as health and education; invest in human capital formation which is a condition for socioeconomic development and a more equitable distribution of the urban advantage; foster sustained economic opportunities that can stimulate sustained economic growth for poor and underprivileged populations through promotion of labour-intensive projects; enhance political inclusion by engaging citizens in decision-making; promote cultural inclusion such as social capital, tradition, symbols, meaning, sense of belonging and pride of place, on top of use of local cultural resources by local communities³³.

Biodiversity³⁴

61. Biodiversity, if managed sustainably, offers opportunities for poverty eradication, human well-being and livelihood and socio-cultural integrity of people. However, in the 20 years since the Rio Summit, biological diversity has continued to decline in three main areas: ecosystems, genes and species (see Figure 6). The world has missed the 2010 target to achieve a significant reduction of the current rate of biodiversity loss at the global, regional and national levels. Nearly 17,000 species of plants and animals are known to be threatened with extinction. Based on current trends, the loss of species will continue throughout this century, with increasing risk of dramatic shifts in ecosystems and erosion of benefits for society. Billions of people, including many of the poorest, rely directly on diverse species of plants and animals for their livelihoods and often for their survival.

Figure 6



Source: Study on assessment of progress on Agenda 21 and Rio Principles, draft report, UNDESA. 2011

³³ Ibid.

³⁴ Please see Secretary-General's Note transmitting report by the Secretariat of the Convention on Biological Diversity, A/66/...

62. Several obstacles prevent the full implementation of the objectives of the Convention on Biological Diversity, including: limited capacity in both developed and developing countries of financial, human and technical issues; the absence of, or difficulties in accessing, scientific information; limited awareness of biodiversity issues amongst the general public and decision makers; limited biodiversity mainstreaming; fragmented decision making and limited communication between different ministries or sectors; and the absence of economic valuation of biodiversity (see Figure 7).

Figure 7

Issues	ALL	IN	ET	OD	LD	SI
Lack of financial, human and technical resources	•	•	•	•	•	•
Lack of public education and awareness at all levels.	•	•	•	•	•	
Lack of economic incentive measures			•	•	•	•
Loss of biodiversity, goods & services not properly understood, documented	•		•	•	•	•
Lack of knowledge & practice on ecosystem-based management	•		•	•		•
Inadequate capacity to act, caused by institutional weaknesses	•			•	•	•
Lack of effective partnerships	•		•		•	•
Lack of horizontal cooperation among stakeholders	•		•		•	
Unsustainable consumption and production patterns	•		•		•	
Lack of mainstreaming and integration of biodiversity issues			•			
Lack of benefit-sharing.				•	•	
Lack of capacities for local communities.				•	•	•
Lack of precautionary and proactive measures, reactive policies.			•	•		
Lack of synergies at the national and international levels					•	•
Lack of political will and support to implement the CBD			•			
Limited public participation and stakeholder involvement			•			

Lack of transfer of technology and expertise	•
Lack of adequate scientific research capacities	•
Loss of traditional knowledge	•
Existing scientific and traditional knowledge not fully utilized.	•
Lack of appropriate policies and laws	•
Weak law enforcement capacity	•

Note: Column Headings: All = All reporting countries; IN = industrialized countries, ET+ countries with economies in transition; OD = other developing countries (i.e developing countries excluding LDCs and SIDS); LD = Least developed countries; SI = small island developing States.

Source: Study on assessment of progress on Agenda 21 and Rio Principles, draft report, UNDESA. 2011

- 63. If these challenges are not addressed, there is a high risk of dramatic biodiversity loss and accompanying degradation of a broad range of ecosystem services, especially if ecosystems are pushed beyond certain thresholds or tipping points. Well-targeted policies focusing on critical areas, species and ecosystem services are essential to avoid the most dangerous impacts on people and societies. Preventing further human-induced biodiversity loss for the near-term future will be extremely challenging, but biodiversity loss may be halted and in some aspects reversed in the longer term, if urgent, concerted and effective action is initiated now in support of an agreed long-term vision.
- 64. The most important challenge facing biodiversity is shortage of funds. Innovative financial mechanisms, which would leverage additional funds from the private sector, have been proposed such as payments for ecosystem services based on a beneficiary pays system; a biodiversity offset mechanism based on the polluter pays principle; environmental fiscal reform using taxation policies; the creation of markets for green products; and international financial mechanisms such as global lottery, global bonds and trust funds, public guarantees and insurance mechanisms, equity investments, green development mechanism and currency transaction tax. Thowever, these measures are not readily accepted by a number of developing countries fearing additional costs and a decrease in development assistance.
- 65. The Nagoya Protocol on Access to Genetic Resources and the Fair and Equitable Sharing of Benefits Arising from their Utilization to the Convention on Biological Diversity, which was adopted by the Conference of the Parties to the Convention on Biological Diversity at its tenth meeting on 29 October 2010 in Nagoya, Japan, is an international agreement which aims at sharing in a fair and equitable way the benefits arising from the utilization of genetic resources. The agreement provides

21

³⁵ Study on assessment of progress on Agenda 21 and Rio Principles, draft report, UNDESA. 2011

for the appropriate access to genetic resources and appropriate transfer of relevant technologies - taking into account all rights over those resources and to technologies - and by appropriate funding, thereby contributing to the conservation of biological diversity and the sustainable use of its components. This might present yet another mechanism to safeguard biodiversity. Since it opened for signature in February 2011, it has been signed by 38 parties ³⁶. is the agreement presents, however, another challenge as it touches on international regimes, such as the Trade-Related Intellectual Property Rights Regime.

- 66. Effective action to address biodiversity loss depends on addressing the underlying causes or indirect drivers of that decline. This requires strategic planning and greater efficiency in the use of land, energy, fresh water and materials to meet growing demand and to reconcile development with conservation of biodiversity; use of market incentives; avoidance of perverse subsidies to minimize unsustainable resource use and wasteful consumption; ensuring the benefits arising from use of and access to genetic resources and associated traditional knowledge, for example through the development of drugs and cosmetics, are equitably shared with the countries and cultures from which they are obtained; communication, education and awareness-raising to ensure that everyone understands the value of biodiversity and what steps can be taken to protect it, including through changes in personal consumption and behaviour³⁷.
- 67. The UNCSD can ensure that better decisions for biodiversity are made at all levels and in all sectors, in particular the major economic sectors. Government have a key enabling role to play in this regard. National programmes or legislation can be crucial in creating a favourable environment to support effective "bottom-up" initiatives led by communities, local authorities, or businesses. This also includes empowering indigenous peoples and local communities to take responsibility for biodiversity management and decision-making; and developing systems to ensure that the benefits arising from access to genetic resources are equitably shared.

<u>Oceans</u>

68. Oceans, comprising 72% of the Earth's surface, constitute a major part of the planet that supports life, drive the climate and hydrological cycles and provide vital resources. Oceans, seas islands and coastal areas form and integrated and essential component of the Earth's ecosystem and are critical for global food security and for sustainable economic prosperity and the well-being of many national economies, particularly in developing countries. The fish sector provides income and livelihood for millions of people. In 2008 fish and aquatic plant sales amounted to \$106 billion, and the fisheries industry provided livelihoods for about

³⁶ At the time of the submission of this report.

³⁷ Global Biodiversity Outlook 3, CBD Secretariat, Montreal, 2010, http://www.cbd.int/doc/publications/gbo/gbo3-final-en.pdf

³⁸ JPOI, para 30.

540 million people, or 8 per cent of the world's population.³⁹ A focus on ensuring healthy and productive oceans is a vital component for achieving sustainable development goals, including those related to promoting a green economy. However, the progress has been slow.

- 69. Under the aegis of the United Nations Convention of the Law of the Sea, implementation of oceans-related decisions include the establishment of the United Nations Straddling and Highly Migratory Fish Stocks Agreement, the United Nations Informal Consultative Process on Oceans and the Law of the Sea to advise the General Assembly. The General Assembly has also established a regular process for global reporting and assessment of the state of the marine environment. Port states measures to prevent, deter and eliminate illegal, unreported and unregulated fishing are overseen by the Food and Agriculture Organization and the International Convention for the Control and Management of Ships Ballast Water & Sediments is under the auspices of the International Maritime Organization. Furthermore, regional fisheries management organizations have been set up to deal with region-specific challenges.
- 70. Despite these efforts, the WSSD targets of restoring fish stocks to their maximum sustainable yields by 2015 is likely to be unmet as are other targets including the reversal of biodiversity loss in the oceans and the elimination of destructive fishing practices. The establishment of marine protected areas, another decision taken at WSSD, is taking place at a slow pace. The UNCSD represents an opportunity to take action to speed up implementation and to take action on newly emerging threats such as ocean acidification, ocean noise and plastics, microplastics and marine debris.

IV. Institutions and Governance

- 71. Governance today is on the one hand more complex and on the other more inclusive. It is more complex because state actors are not the only ones and it is more inclusive because for governance to be democratic and to be considered politically legitimate ⁴⁰ it needs to incorporate non-state actors, notably business and industry and civil society at large.
- 72. Attention to legitimacy arises because of a perceived need to increase the authority necessary to promote sustainable development. To improve institutional legitimacy, mechanisms and processes are needed to create common and coherent expectations across relevant stakeholders and communities who may have very different conceptions of legitimate governance or sustainable development. For example, countries at different levels of development or with different political cultures may

-

³⁹ Ibid

⁴⁰ Political legitimacy can be defined as the acceptance and justification of shared rule by a community, Steven Bernstein, "Legitimacy in Global Environmental Governance," *Journal of International Law and International Relations* 1(1-2) (2005): 139-66

view trade-offs differently between universal participation and efficiency in decision-making, or have different understandings of the appropriate role of states and markets in development. Similarly, market actors (firms, business associations, investors) may stress pragmatic and performance legitimacy criteria, whereas social and environmental groups may judge legitimacy on the grounds of environmental and social integrity and prioritize procedural legitimacy and accountability to wider communities. Meeting legitimacy demands will require ways to encourage bridging across these potentially different understandings. ⁴¹

- 73. Institutions and governance need to perform a normative function, a technical and analytical function, an operational function and a role in monitoring implementation. Institutions also need to reflect the integration of the three pillars of sustainable development.
- 74. So far little has been done in the integration area. The enabling framework for integration of all three pillars of sustainable development has been weak at all levels, international, regional and national and even sub-national and local. In a number of deliberations, both governments and other stakeholders blame the fragmentation of institutions. However, institutions are a result of functions they have been asked to perform. Sustainable development cannot be an afterthought of overall development but must be mainstreamed into development. The institutional framework needs to reflect this integration from the start.
- 75. Coming to institutions, they cover a spectrum of formal and less formal bodies, organizations, networks and arrangements that are involved in policymaking or implementation activities. Globally, the institutional framework has witnessed a dramatic growth in the number of institutions and agreements, with more than 500 multilateral environmental agreements currently in existence. Thus the reach of sustainable development governance has greatly expanded, but at the same time is fragmented and lacks coherence and coordination.
- 76. Many arrangements have been created with only limited governmental involvement 42. These include the International Union for the Conservation of Nature, a global network which includes governments but also many non-governmental actors; the United Nations Global Compact, which has emerged as a formal link for the United Nations system to engage with the private sector, based on the commitment to eight core principles. There has also been considerable innovation in the development of standards and codes by non-governmental actors, with varying degrees of involvement by Governments and international institutions. A range of voluntary initiatives seeks to broaden the adoption

41 Steven Bernstein. "Legitimacy in Intergovernmental and Non-state Global Governance." *Review of International Political Economy* 18 (February 2011): 17-51; Rayner, Buck, and Katila, 2010.

 $^{\rm 42}$ Objective and Themes of the UN Conference on Sustainable Development, Report of the Secretary-General A/CONF.216/PC/7

of key principles, for example, the Equator Principles on financing, the Global Reporting Initiative, which aims to lift the bar for corporate reporting on sustainability, and the International Organization for Standardization process, most recently addressing corporate social responsibility.

- 77. In addition, establishing strong networks and exchange of information among all actors and stakeholders, as well as involving them in decision-making processes, could be the right track not only to keep focus on integration of the three pillars of sustainable development, but also to ensure implementation, review and monitoring at all levels.
- 78. UNCSD can look at different options and might want to decide how best to enable structures and institutions to work in a more synergistic way in order to deliver on international commitments, but also to help efforts at national level.
- 79. At the international level, it has been underlined that the institutional framework needs to be supportive of the integration of the three pillars of sustainable development, and should avoid duplication and strengthen coherence and synergies⁴³, including among normative, technical and analytical, and operational work. Tehe UN needs to have a strong intergovernmental body for sustainable development that can promote integration of the three pillars, but also deal with new emerging issues, and monitor and review progress with implementation.
- 80. A number of options have been presented for strengthening the institutional framework for sustainable development, including those of the Helsinki-Nairobi outcome ⁴⁴. Some of them propose new structures, but the majority seem to be in favour of strengthening the existing structures or elevating them to a higher level. Thus, there is a discussion on the merits of creating a new world environment organization, changing the Economic and Social Council (ECOSOC) into a Sustainable Development Council or creating a forum within ECOSOC that would deal with sustainable development. There are also proposals to elevate the Commission on Sustainable Development to the Sustainable Development Council as a subsidiary body of the General Assembly.
- 81. To balance the three pillars and align the environmental pillar with the others, there have been proposals to strengthen UNEP. Discussed options have explored elevating UNEP to specialized agency status, creating a WEO or simply revising UNEP's mandate within its current structure.

⁴³ See Co-chairs' summaries of the First and Second Preparatory Committee Meetings and the First Intersessional Meeting of the UNCSD Preparatory Process,

http://www.uncsd2012.org/rio20/index.php?menu=44

⁴⁴ Helsinki-Nairobi Outcome proposes five options to be examined, namely Enhancing UNEP; Establishing a new umbrella organization for sustainable development; Establishing a specialized agency such as a world environment organization, Reforming the United Nations Economic and Social Council and the United Nations Commission on Sustainable Development; and Enhancing institutional reforms and streamlining existing structures.

- 82. Better coherence and coordination within the UN system is proposed to be enhanced by creating an interagency mechanism for sustainable development, as with the current arrangements⁴⁵ there is an apparent disconnect between the bodies making normative decisions and the bodies delivering on normative commitments made at the global level. Presently, those responsible for implementation feel only weak ownership of the normative decisions unless they are incorporated into mandates from their own governing bodies.
- 83. At the national level, one response to the integration challenge has been to create new institutions, for example, national councils, in many cases with disappointing results. An arguably more effective alternative has been to integrate economic, environmental and social goals within the mandate of existing institutions. Longer-term budgeting and sound regulatory instruments can be important tools for integration.
- 84. At one level, integration can refer to inclusion of the dimensions of sustainable development in the formulation of legal frameworks, the definition of property rights and the organization of government. At another level integration refers to the process of day-to-day implementation, that is, how policies, management decisions, instruments and interventions are deployed. Integrated implementation is facilitated by factors such as: the presence of the requisite capacity in government and civil society; compatible objectives; the existence of supportive legal and institutional frameworks; and easy access to data and information for decision-making. At the national level, horizontal integration across sectoral institutions and between different levels of government assumes great importance. 46
- 85. Another important element at the regional and national level is improving analysis, assessment and scientific research as well as monitoring and accountability. In this regard, there is a role not only for international institutions, who can help in monitoring and accountability ⁴⁷, but also for regional and national institutions who with their presence on the ground can support national and local analysis, data gathering and assessment and build national and local capacity for analysis, establishment and enforcement of regulatory and incentive frameworks.
- 86. It must be recognized that, at the national level, considerable progress has been achieved in strengthening institutional mechanisms dealing with policy formulation, coordination,

⁴⁵ There is the Chief Executives Board and the Environment Management Group, in relation to the environment. Several thematic inter-agency mechanisms have been established, including UN-Energy, UN-Oceans and UN-Water, with the objective of fostering cooperation and information-sharing among United Nations entities. The United Nations Development Group assumes a role in relation to development activities on the ground, operationalizing normative decisions.

⁴⁶ Objective and Themes of the UN Conference on Sustainable Development, Report of the Secretary-General A/CONF.216/PC/7

⁴⁷ One suggestion made is to introduce a universal or voluntary review mechanism as one of the core functions of a reformed Commission on Sustainable Development.

implementation and review. Many countries have put in place national sustainable development strategies and related instruments, but these are seldom the most important reference documents for economics ministries and donors. A central challenge is to ensure that such strategies have an impact on policymaking and implementation. Various mechanisms can be used to monitor the progress and implementation of national sustainable development strategies, including internal reviews, external auditing, parliamentary and budgetary reviews and indicator-based monitoring ⁴⁸.

- 87. UNCSD can pave the way to better connect international, regional and national levels in order to strengthen implementation, but also monitoring of progress.
- 88. Effective public participation aids the integration of the three pillars in policy formulation and implementation. Policy formulation and implementation are more than a wise allocation of resources and good stewardship; the process matters. Ignoring social marginalization, vulnerability and the uneven distribution of resources frays the trust needed for collective action. Giving greater voice to the poor and marginalized groups in decision-making is thus a high priority. Providing better access by the poor to information can be a valuable means of empowerment.
- 89. More can be done to build on progress made to promote transparency and accountability through access to information and stakeholder involvement in decision-making. In this regard, participation of Major groups in the work of Commission on Sustainable Development is an important feature and needs to be further enhanced in any future arrangements. In recent years, close to 1,000 representatives of 9 major groups have preregistered for Commission on Sustainable Development sessions, and several hundred participate actively in the process. Accelerating implementation at the country level, however, requires, in addition to current efforts, engaging with many international intergovernmental and non-governmental organizations that are managing large-scale implementation of sustainable development projects but are not currently represented agt CSD sessions. Thus, broadening the base of participation by major groups in the Commission on Sustainable Development process is important 49. Major groups have also been very active in the preparations for UNCSD 50.
- 90. Partnerships are another important element of governance arrangements and, since the World Summit on Sustainable Development, the Commission on Sustainable Development has played an important role in facilitating partnerships among Governments, major groups and other national and international institutions with the objective to implement decisions of the Commission on the ground. This experience

-

⁴⁸ Ibid

⁴⁹ Progress to date and remaining gaps in the implementation of the outcomes of the major summits in the area of sustainable development, as well as an analysis of the themes of the Conference, Report of the Secretary-General, A/CONF.216/PC/2

⁵⁰ See site of Major groups at the UNCSD Secretariat website for UNCSD at http://www.uncsd2012.org/rio20/index.php?menu=35

needs to be taken to the next stage, and the UNCSD might want to look into several options that are being floated, including dedicated partnerships (or partnerships of partnerships) for each set of policy decisions.

V. Actions in international cooperation and means of implementation

- 91. Sustainable development is a compact between developed and developing countries, between state and non-state actors, between rich and poor, between generations and it presupposes international cooperation. Without solidarity and without building equity there cannot be prosperity. Globalization has shown that the world has become so interconnected that no single country or region can feel they can be immune from what is happening in the rest of the world. It is therefore in the interest of all to build international cooperation.
- 92. It has been repeated a number of times that governments have a primary responsibility for its citizens, but governments in developing, especially in least developed countries, need help even though they remain in the driver seat. They need capacity building, technology transfer and means of implementation if they are to achieve sustainable development for which both economic and social transformation is necessary together with environment protection.
- 93. However, it cannot be forgotten that the international landscape brings transformative change. One of the most visible outcomes of this transformation is the rise of a number of dynamic emerging-market countries to the helm of the global economy. It is likely that, by 2025, emerging economies will be major contributors to global growth, alongside the advanced economies. The international monetary system is likely to cease being dominated by a single currency. Emerging-market countries, where three-fourths of official foreign exchange reserves are currently held and whose sovereign wealth funds and other pools of capital are increasingly important sources of international investment, will become key players in financial markets. In short, a new world order with a more diffuse distribution of economic power is emerging—thus the shift toward multipolarity⁵¹.
- 94. In a world of progressively more multipolar economic growth and financial centers, policy makers will need to equip themselves with the tools and capabilities to effectively capitalize on opportunities while simultaneously safeguarding their economies against the risks that remain stubbornly high as the global economy struggles to find a stable footing.
- 95. This is the reason why it is so important for developing countries to have sufficient means of implementation on one hand and secure and enabling environment with enough policy space on the other to be able to build viable economies, social justice and equity

⁵¹ Global Development Horizons 2011, World Bank, 2011

- and all within care systems of the Earth while building resilience towards all kind of shocks from economic to social and natural.
- 96. That is why so many advocate making the economy greener, but it does not just need to be the right color. It needs to take the right shape. It should slash global carbon emissions, but it should also go further to guard natural assets such as fisheries and forests. It should create 'green jobs' for a rising population of new workers as well as encouraging innovative business models that empower poor producers, which means improving social equity and lifting poor out of poverty.
- 97. For this to happen, access to energy as discussed above and technology transfer are the most important preconditions. This is, of course, connected with official development assistance (ODA), its disbursement as well as its efficient use, lifting the debt burden and increasing technology transfer along the lines of Bali Strategic Plan for Technology Support and Capacity Building as well as better access to markets and tariff reductions by developing countries. ⁵²
- 98. Chapter 33 of Agenda 21 is about financial resources and mechanisms. The implementation cost of Agenda 21 in developing countries was estimated at \$600 billion each year, of which \$125 billion was to come from developed nations. Of the \$125 billion needed, only \$67-68 billion was committed at the conference.. The table below evaluates the state of implementation of the primary commitments of Chapter as of 2010, according to some basic progress indicators.

⁵² http://www.unep.org/GC/GC23/documents/GC23-6-add-1.pdf

Financial Mechanism		Commitment per Chapter 33	Progress Indicators	Implementation
1.	Official Development	Reaffirmation of 0.7%	OECD ODA levels	ODA decrease 1992 to 2000, now
2.	International Development	Propose replenishment for 1992	IDA replenishment amounts	Funds increasing: more donor countries and higher donor amounts
3.	Global Environmental Faculty (GEF)	Restructure to more transparent structure	GEF replenishment amounts	Funds increasing & managing funds for more international agreements
4.	Bilateral Aid	Increase support	Bilateral donor commitments (seen in OFCD Donor Country Aid	Follows same trend as ODA, deceases till 2000, now increasing
5.	Debt Relief	Support 1991 Paris Club agreement, create	Reductions in debt burden; debt relief	1991 passed, high relief for Iraq & Nigeria recently, currently dipping
6.	Multilateral Development Banks	Increase support	Lending amounts from the World Bank, IMF and	General lending increases (based on need), large recent increase in
7.	Foreign Direct	Increase support	FDI levels	Increasing but volatile resource for
8.	Innovative Financing (i.e. incentives, tradable permits, military spending)	Explore innovate financing options	Finance addressed through innovate sources	Innovative schemes further developed in recent conferences, especially in response to Global Financial Crisis

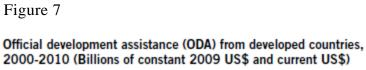
Source: Study on assessment of progress on Agenda 21 and Rio Principles, draft report, UNDESA. 2011

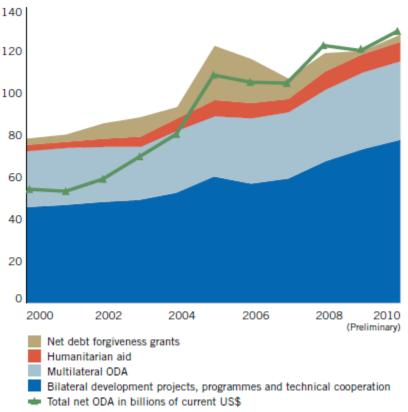
99. Chapter 33 also reaffirmed of the UN ODA target of 0.7% GNP given annually per developed nation, but deceleration of global economic growth in mid-2010 weakened the policy response and is expected to be much less supportive in the near term also, especially as widening fiscal deficits and rising public debt have undermined support for further fiscal stimuli. Many Governments, particularly those in developed countries, are already shifting towards fiscal austerity. This will also adversely affect global economic growth during 2011 and 2012⁵³. In 2010, net aid disbursements amounted to \$128.7 billion, equivalent to 0.32 per cent of developed countries' combined national income. This was the highest level of real aid ever recorded and an increase of 6.5 per cent in real terms over 2009. If debt relief and humanitarian aid are excluded, bilateral aid for development programmes and projects rose by 5.9 per cent in real terms, as donors continued to scale up their core development projects and programmes. Most of the rise was in new lending (which grew by 13.2 per cent), but grants also increased (by 6.8 per cent). ⁵⁴. (See Figure 7)

_

⁵⁴ MDG Report 2011

⁵³ World Economic Situation and Prospects 2011, UN, New York, 2011 http://www.un.org/en/development/desa/policy/wesp/wesp_current/2011wesp.pdf





Source: MDG Report 2011

100. In 2010, Denmark, Luxembourg, the Netherlands, Norway and Sweden continued to exceed the United Nations target for ODA of 0.7 per cent of their gross national income (GNI). The largest donors by volume were the United States, followed by the United Kingdom, France, Germany and Japan. The largest increases in ODA in real terms between 2009 and 2010 were made by Australia, Belgium, Canada, Japan, Portugal, the Republic of Korea and the United Kingdom. Looking ahead, a recent OECD survey shows that most donors plan to increase aid over the coming three years, though at a sharply reduced pace. Aid will grow at 2 per cent a year between 2011 and 2013, compared to an average of 8 per cent a year over the past three years. ⁵⁵

101. A country's external debt burden affects its creditworthiness and vulnerability to economic shocks. Better debt management, the expansion of trade and, particularly for the poorest countries, substantial debt relief have reduced the burden of debt service. Between 2000 and 2008, the average ratio of public debt service to exports for

⁵⁵ Ibid.

developing regions declined from 12.5 per cent to 3.4 per cent. In 2009, due to the global economic crisis, export earnings of developing countries declined by 21 per cent, while total public debt service remained at about the same level as in 2008. As a consequence, the ratio of public debt service to exports increased for all developing regions except Southern Asia, Western Asia and Oceania, with the overall average rising to 3.6 per cent. The impact was most pronounced for the small island developing States (SIDS) and the LDCs. ⁵⁶

- 102. World trade continued to recover in 2010, but the momentum of the strong growth observed in the first half of the year has started to peter out. While the volume of exports of many emerging economies has already recovered to, or beyond, pre-crisis peaks, exports of developed economies have not yet seen a full recovery. In the outlook, world trade is expected to grow by about 6.5 per cent in both 2011 and 2012, moderating from the 10.5 per cent rebound in 2010. Despite the gradual recovery of the past two years, the value of imports of the three largest developed economies was still significantly below pre-crisis peaks by August 2010. Meanwhile, export recovery in these economies is mirrored in the fast growth of imports by countries in East Asia and Latin America⁵⁷.
- 103. Despite fears of renewed protectionism at the beginning of the economic crisis in 2008, the strong international governance that emerged from the Group of Twenty (G20) Summit and other multilateral initiatives averted a return to restrictive trade practices. The vast majority of exports from developing countries are now imported free from custom duties in developed country markets. Recent years have seen a slight increase in the proportion of duty-free imports from developing countries other than LDCs, with the proportions for the two groups converging at about 80 per cent of their exports⁵⁸.
- 104. Thanks to the general reduction of tariffs in developed markets, more and more products are now routinely imported duty free under the World Trade Organization's most favoured- nation (MFN) treatment. However, when MFN treatment is excluded, only 19 per cent of exports by developing to developed countries benefited from "true" preferential treatment. On the other hand, true preferential duty-free treatment remains the dominant mode through which LDCs gain access to the markets of developed countries. The proportion of LDC exports benefiting from such preferences has been increasing over the years, reaching 53 per cent in 2009. All but one of the developed countries have granted duty-free market access to at least 97 per cent of products originating from LDCs. ⁵⁹ (See Figure 8)

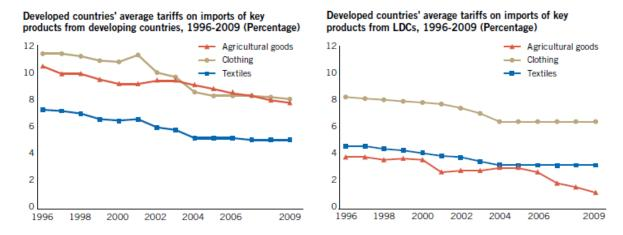
⁵⁶ Ibid.

⁵⁷ World Economic Situation and Prospects 2011, UN, New York, 2011 http://www.un.org/en/development/desa/policy/wesp/wesp current/2011wesp.pdf

⁵⁸ MDG Report 2011

⁵⁹ Ibid.

Figure 8



Source: MDG Report 2011

- 105. The main challenge remains to find ways to arrive at credible and effective policy coordination among major economies. In this regard, some see the G20 framework for sustainable global rebalancing as a good tool if it is made more specific and operational. Having clear and verifiable targets for desired policy outcomes would help make parties accountable. This would also be conducive for strategic investment in the infrastructure (power, transport, etc.) to support the transition to a green economy will be critical. A number of countries are already prioritizing green investment and developing strategies and policies to support it, while researchers are developing the conceptual and empirical support for such policies.
- 106. Need for affordable access to new and existing environmentally sound technologies is growing apace with the climate threat. Ever since 1972 Stockholm Conference on the Human Environment, transfer of technology and knowledge-sharing have been an essential part of discussions on how to achieve sustainable development and address global sustainable development challenges. At the same time, developing countries will need support in building their own technological capacity so as to ensure that they both undergo a smooth transition to a low-emissions economy and maintain competitiveness in an open global economy. In devising technology capacity-building plans, more focus could be given to the demands of users, improved aid coordination and donor collaboration, capacity building investments on regional and global levels, and a greater role for information technology in capacity-building.

VI. Progress of the preparations for the United Nations Conference on Sustainable Development

- 107. Since the last report on Agenda 21, the Programme for the Further Implementation of Agenda 21 and the outcomes of the World Summit on Sustainable Development⁶⁰ and as of the submission of this report one intersessional meeting⁶¹ and two meetings of the preparatory committee⁶² have taken place. The First Intersessional Meeting was an informal meeting which considered the advanced unedited copy of the Synthesis Report on best practices and lessons learned on the objective and themes of the UNCSD. A Co-chairs' Summary was issued as the outcome of that meeting⁶³.
- 108. The Second Preparatory Committee Meeting⁶⁴ as an official meeting of the UNCSD preparatory process considered the official Synthesis report⁶⁵ that was updated to reflect additional inputs and views from participants at the intersessional meeting. The proceedings of the meeting were further supported by my report on the objective and themes of the Conference.⁶⁶ The outcome of the meeting was a Co-chairs' Summary⁶⁷.
- 109. The Second Preparatory Committee Meeting also adopted a decision which requested the Bureau to initiate an open, transparent and inclusive process led by Member States, to prepare in a timely manner a draft text, based upon all preparatory inputs, to serve as the basis for an outcome document for the Conference. It also invited all Member States, the relevant United Nations system organizations, and relevant stakeholders to provide their inputs and contributions in writing by 1 November 2011 for inclusion in a compilation document to serve as basis for the preparation of the zero draft of the outcome document. At the same time, it requested the Bureau to compile these inputs and contributions and present their compilation text to Member States and other stakeholders at the second intersessional meeting to be held in mid-December 2011 and to seek their comments and further guidance in order for the Co-chairs on behalf of the Bureau to present the zero draft of the outcome document for consideration by Member States and other stakeholders no later than early January 2012. It also recommended to the Bureau to convene a three-day meeting in January 2012 for the purpose of having initial discussions on

⁶⁰ A/65/298

⁶¹ First Intersessional Meeting, 10 – 11 January 2011 in New York

⁶² Second Preparatory Committee Meeting, 7 – 8 March 2011 in New York

⁶³ More information and to access documents from this meeting, please go to http://www.uncsd2012.org/rio20/index.php?page=view&type=13&nr=24&menu=25

⁶⁴ For more information and to access documents, please go to

http://www.uncsd2012.org/rio20/index.php?page=view&type=13&nr=28&menu=24

⁶⁵ A/CONF.216/PC/8

⁶⁶ A/CONF.216/PC/7

⁶⁷ http://www.uncsd2012.org/rio20/index.php?page=view&nr=217&type=12&menu=24&template=435

the zero draft of the outcome document, and set aside one full week for negotiations in each of the months of February, March and April 2012, ensuring that all these meetings are informal informals.

- 110. The Preparatory Committee has decided the dates of the UNCSD which will be from 4 6 June 2012, preceded by the Third meeting of the Preparatory Committee from 28 30 May 2012.
- 111. Since then, the Bureau has sent a letter in March 2011 to all Member States, the United Nations system organizations, and other relevant stakeholders inviting them to provide their inputs by 1 November 2011 and also issued a Guidance note for the submission of input in July 2011.⁶⁸
- 112. The Bureau also asked the Conference Secretary-General and the UNCSD Secretariat to prepare a study on the five options of the Nairobi-Helsinki Outcome. The Secretariat has initiated this action in consultation with the Executive Committee of Economic and Social Affairs Plus (EC-ESA Plus) of the United Nations. EC-ESA Plus felt the need to broaden the scope of the study, considering options for strengthening each of the three pillars as well as their more effective integration. The study on the Nairobi-Helsinki Outcome will be a part of this broader study mandated by EC-ESA Plus which will be presented in September 2011.
- 113. Member States⁶⁹, UN system entities⁷⁰ and Major groups⁷¹ are also holding a number of preparatory meetings. Regional Commissions have set the dates for their preparatory meetings between September and December 2011⁷². A number of documents have been produced in preparation for and as results of discussions at these different meetings but also as part of the preparation process more broadly.⁷³
- 114. The Conference Secretary-General⁷⁴ with the dedicated Secretariat⁷⁵ is supporting Member States in their preparatory work by co-organizing meetings, producing

http://www.uncsd2012.org/rio20/index.php?menu=50

⁶⁸ Please see http://www.uncsd2012.org/rio20/index.php?page=view&type=12&nr=238&menu=32

⁶⁹ More information about these meetings can be accessed at

⁷⁰ More information about these meetings can be accessed at http://www.uncsd2012.org/rio20/index.php?menu=29

⁷¹ More information about these meetings can be accessed at http://www.uncsd2012.org/rio20/index.php?menu=27

⁷² More information about these meetings can be accessed at http://www.uncsd2012.org/rio20/index.php?menu=26

⁷³ More information on these documents and prepared can be accessed at http://www.uncsd2012.org/rio20/index.php?menu=20

⁷⁴ Under-Secretary-General for Economic and Social Affairs as nominated by the Secretary-General in May 2010.

- background papers and issue briefs, supporting meetings of the Bureau and preparing official documentation requested by Member States.
- 115. The Secretariat is also supporting national level preparations through a joint project proposal prepared by DESA and UNDP. Given the urgent need for country level support, DESA is supporting through its capacity building programme national preparations in 21 countries, of which most are LDCs. Guidance notes have been sent to the UN Country Teams to assist countries in their preparations towards the Conference.
- 116. The Secretariat team is working closely with the Major Groups to organize consultative workshops and other training activities. The Secretariat is also continuing its efforts to raise funds for the Trust Fund in order to be able to support better national preparations as well as participation of developing countries and Major Groups in the preparatory meetings.
- 117. The UNCSD website ⁷⁶ has been upgraded. In addition to being more user friendly, it provides a wealth of information on different aspects of the preparatory process leading up to the UNCSD and is updated daily. Protocols have been established to enable Member States and other stakeholders to log into their respective pages and directly update the information, and they can also submit their inputs for the Compilation Document online. Regular updates are also provided through the Rio+20 biweekly newsletters.
- 118. The UNCSD Secretariat is also continuing its preparations with the host government Brazil and an interdepartmental task force has been established in this regard. The Secretariat has undertaken four missions to Brazil up to the time of this report. They have focused on assessment of security needs for the Conference, reviewing building/architectural requirements for holding the Conference and all other logistic preparations including number of conference rooms and Host Country Agreement. Logistical preparations also include efforts by the Rio+20 Secretariat and the host government to adopt sustainable practices for holding the Conference, including investigating the possibility of a paperless conference.
- 119. Modalities for holding the Conference and its third preparatory committee meeting in line with available resources could comprise the following:

⁷⁵ More information on the dedicated Secretariat can be accessed at http://www.uncsd2012.org/rio20/index.php?menu=37

⁷⁶ http://www.uncsd2012.org/rio20/index.php?menu=14

a. United Nations Conference on Sustainable Development

High-level plenary meetings:

- The opening High Level Plenary meeting of the Conference from 9 a.m. to 1 p.m. on 4 June 2012 at the Conference venue;
- Four High Level Plenary meetings will be held on 4 June from 3-7 pm, , on 5 June from 9 a.m. to 1 p.m. and from 3-7 p.m. and on 6 June from 9am -1 pm at the Conference venue;
- The closing High Level Plenary Meeting on 6 June from 3 to 7 p.m. at the Conference venue and is expected to conclude with the adoption of the focused political document and the report of the Conference.

Main Committee:

The Main Committee would be established according to the rules of procedure for the Conference. If the need arises, this Committee would meet in parallel with the plenary meetings except during the opening and closing sessions. The principal task of the Main Committee would be to finalize the outcome document of the Conference and all the other outstanding matters.

<u>High-level roundtables</u>⁷⁷:

There are several options for holding High-level roundtables. One option would be to hold a total of four High-level roundtables over the period of the Conference: one on the first day (in the afternoon), two on the second day (morning and afternoon) and one on the third day (morning). These High-level roundtables could take place in parallel with the plenary meetings. Reports from these roundtables could be presented at the closing plenary.

Other Conference events:

A total of four Partnership Events could be undertaken to provide an opportunity for CSD Partnerships and other multi-stakeholder implementation efforts to report on progress made and identify new activities and commitments. These events would take place on the first day (in the afternoon), the second day (in the morning and afternoon) and on the third day (in the morning). A report on these events would be presented at the closing plenary.

⁷⁷ A decision on the Roundtable and Partnership events including on the number, timing, theme(s), participation and presentation of the outcome of the Roundtables would need to be made in consultation with the Bureau of the Preparory Process of the UNCSD.

A Learning Centre could also be organized as early as the third session of the Preparatory Committee and running through the Conference to offer courses on topics relevant to sustainable development, including those specific to the themes of the Conference, based on availability of suitable trainers and demand by participants. A course schedule with course descriptions, including information on the instructor and language of instruction, will be made available prior to the start of the Conference. A report on the Learning Centre would be presented at the closing plenary.

b. Third Session of the Preparatory Committee⁷⁸.

The third session of the preparatory committee could include opening and closing plenary meetings and meetings of an ad hoc working group on the outcome document, a multi-stakeholder round table and sessions reporting on the results of national voluntary assessments. The ad hoc working group on the outcome document would meet each day as needed during the PrepCom. It would begin working immediately following the opening meeting and adjourn prior to the closing plenary meeting where it would present its report. The multi-stakeholder roundtable could meet in the afternoon of the first day and the morning of the second day. Two sessions on the results of the national voluntary assessments could be held on the afternoon of the second day of the third preparatory committee meeting and on the morning of the third day of the meeting. Reports on the multi-stakeholder dialogues and the national voluntary assessments would be included in the report of the third session of the preparatory committee to be transmitted to the UN Conference on Sustainable Development.

VII. Next steps

- 120. The 66th session of the General Assembly will consider sustainable development issues under agenda item 19 (a)⁷⁹. This will provide an opportunity to finalize organizational details and modalities of the Conference. To that end it is recommended that the General Assembly:
- (a) Takes note of the progress in preparatory activities for the UNCSD contained in the report of the Secretary-General and endorses the recommendations contained in the report of the second session of the Preparatory Committee for the UNCSD.
- (b) Endorses the Provisional Agenda of the UNCSD.
- (c) Decides on the Organization of Work of the Third Session of the Preparatory Committee and the Organization of Work of the UNCSD⁸⁰.

⁷⁹ Based on the provisional agenda of the 66th session of the General Assembly contained in A/66/150

⁸⁰ On the basis of the proposal of the Bureau of the Preparatory Process of the UNCSD

- (d) Approves the draft Provisional Rules of Procedure of the Conference considered by the Preparatory Committee and contained in A/CONF.216/PC/4.
- (e) Endorses the arrangements for accreditation and participation in the Conference of relevant non-governmental organizations and other stakeholders.
- (f) Decides that the Conference shall be open to all States Members of the United Nations and States members of the specialized agencies, with the participation of observers in accordance with the established practice of the General Assembly and its conferences and in accordance with the rules of procedure of the Conference..
- (g) Requests the Secretary-General to submit a report on the outcome of the UNCSD to the General Assembly at its sixty-seventh session, and decides to include in the provisional agenda of its sixty-seventh session the sub-item entitled "Implementation of Agenda 21 and the Programme for the Further Implementation of Agenda 21", taking into account the outcome of the Conference.